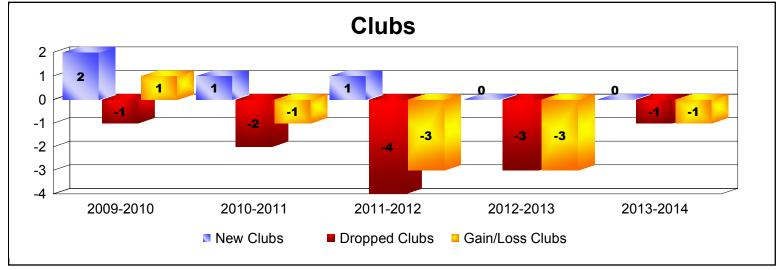
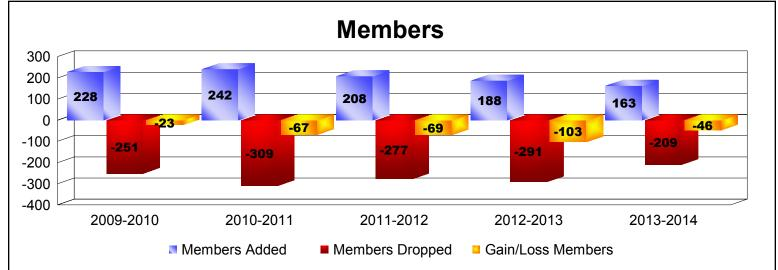
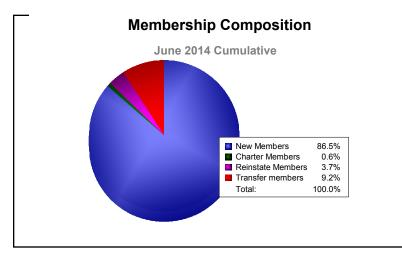
District 24 A

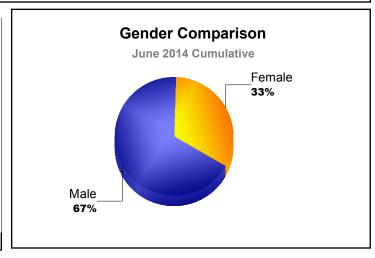
As of June 2014 Cumulative

Year	New Clubs	Dropped Clubs	Gain/ Loss Clubs	New Members	Charter Members	Reinstate Members	Transfer Members	Total Member Added	Total Members Dropped	Gain/ Loss Members
2009-2010	2	-1	1	155	51	16	6	228	-251	-23
2010-2011	1	-2	-1	192	28	9	13	242	-309	-67
2011-2012	1	-4	-3	166	20	12	10	208	-277	-69
2012-2013	0	-3	-3	145	1	11	31	188	-291	-103
2013-2014	0	-1	-1	141	1	6	15	163	-209	-46
Average	1	-2	-1	160	20	11	15	206	-267	-62









MBR0065 Page 1 of 1 9/2/2014 12:28:47PM